

Bank Millennium Group

3Q 2014 results



27th October 2014



Disclaimer

This presentation (the "**Presentation**") has been prepared by Bank Millennium S.A. (the "**Bank**"). This Presentation should not be treated as a part of any invitation or offer to sell any securities, invest or deal in or a solicitation of an offer to purchase any securities or recommendation to conclude any transaction, in particular with respect to securities of the Bank.

Bank's disclosure of the data included in this Presentation is not a breach of law for listed companies, in particular for companies listed on the Warsaw Stock Exchange. The information provided herein was included in current or periodic reports published by the Bank or is additional information that is not required to be reported by the Bank as a public company.

In no event may the content of this Presentation be construed as any type of explicit or implicit representation or warranty made by the Bank or its representatives. Likewise, neither the Bank nor any of its representatives shall be liable in any respect whatsoever (whether in negligence or otherwise) for any loss or damage that may arise from the use of this Presentation or of any information contained herein or otherwise arising in connection with this Presentation.

Financial data presented hereby is based on the consolidated Bank Millennium Group level and is consistent with published Financial Statements of the Group (available on Bank's website at www.bankmillennium.pl). The only exception are **pro-forma data** described below.

From 1st January 2006 the Bank started to treat under hedge accounting principles the combination of mortgage floating rate FX loans, floating rate PLN deposits and related cross currency interest rate swaps. From 1st April 2009 the Bank extended hedge accounting principles also to FX swaps. According to the accounting principles, the margin from these swaps is reflected in Net Interest Income. However, as this hedge accounting does not cover all the portfolio denominated in foreign currency, the Bank provides **pro-forma data**. The pro-forma statement presents all interests from derivatives included in Net Interest Income, which in the Bank's view allows better understanding of the economic evolution of this item.

The Bank does not undertake to publish any updates, modifications or revisions of the information, data or statements contained herein should there be any change in the strategy or intentions of the Bank, or should facts or events occur that affect the Bank's strategy or intentions, unless such obligations arises under applicable laws and regulations.

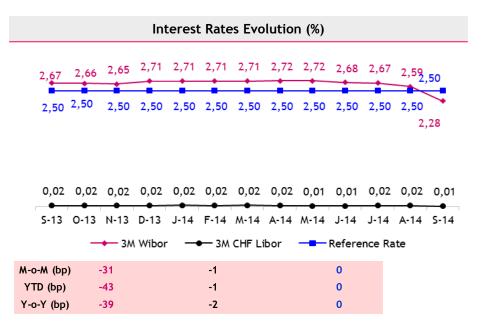
Agenda

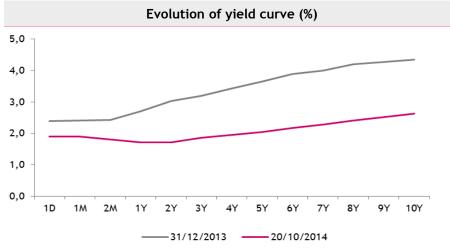
Macroeconomic overview

Financial performance

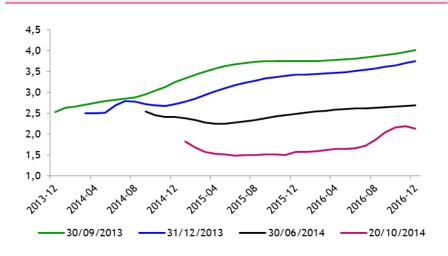
Business development

Appendixes



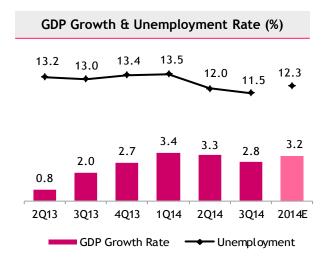


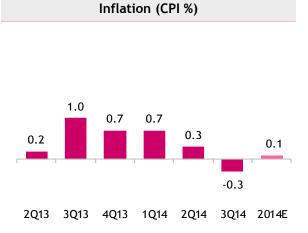
Evolution of implicit WIBOR 3 month rate (%)

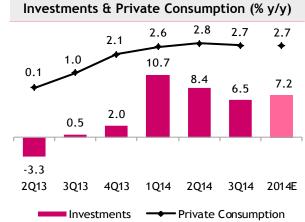


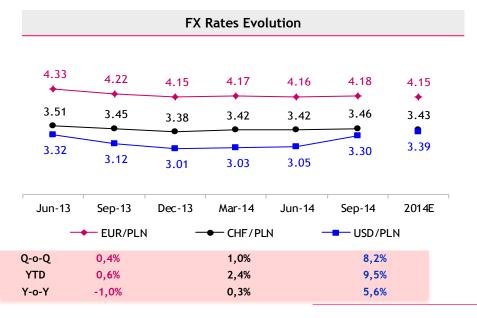
- Higher than expected interest rate cut in October (by 50 bps) triggered further rate cut expectations.
- Asymmetrical cut of reference rate versus lombard (by 100 bps), for the first time in 11 years, will affect margin on consumer loans.
- Poland to live in a low interest rate environment for a longer period of time, supported by eurozone ultra-loose monetary policy and lower growth.

4

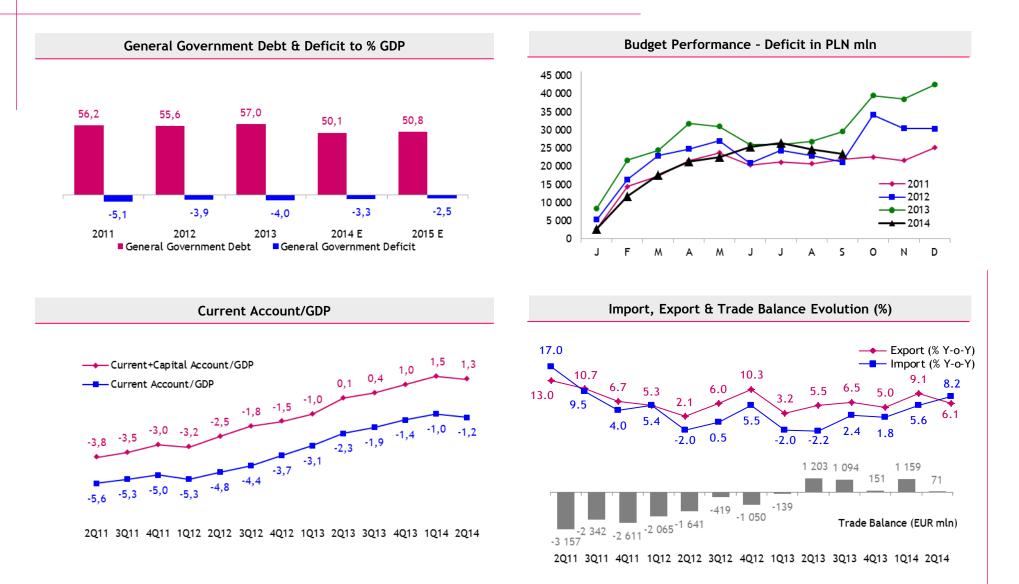






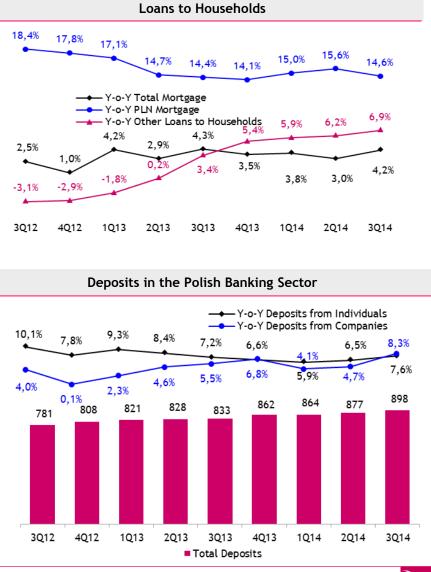


- Signs of decelerating economic growth driven by slower growth in the Eurozone and negative effects of sanctions imposed on exports of Polish food to Russia.
- Ongoing improvement in the labour market and low inflation should support private consumption. Investments growth is expected to slow down, but not massively as capacity utilization remain high.
- Polish zloty resilient to external shocks, deteriorating economic outlook and rate cuts.



6





7

Agenda

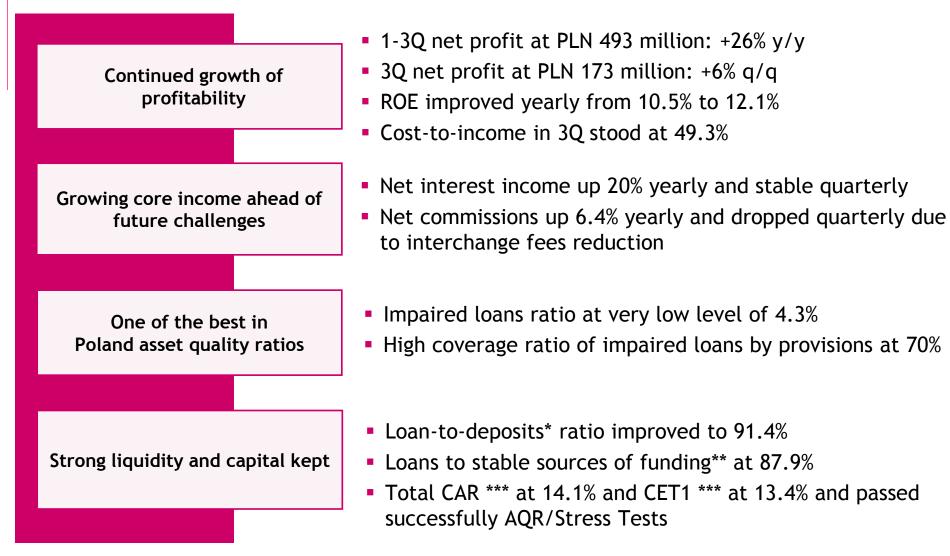
Macroeconomic overview

Financial performance

Business development

Appendixes

Main financial highlights of 3Q 2014

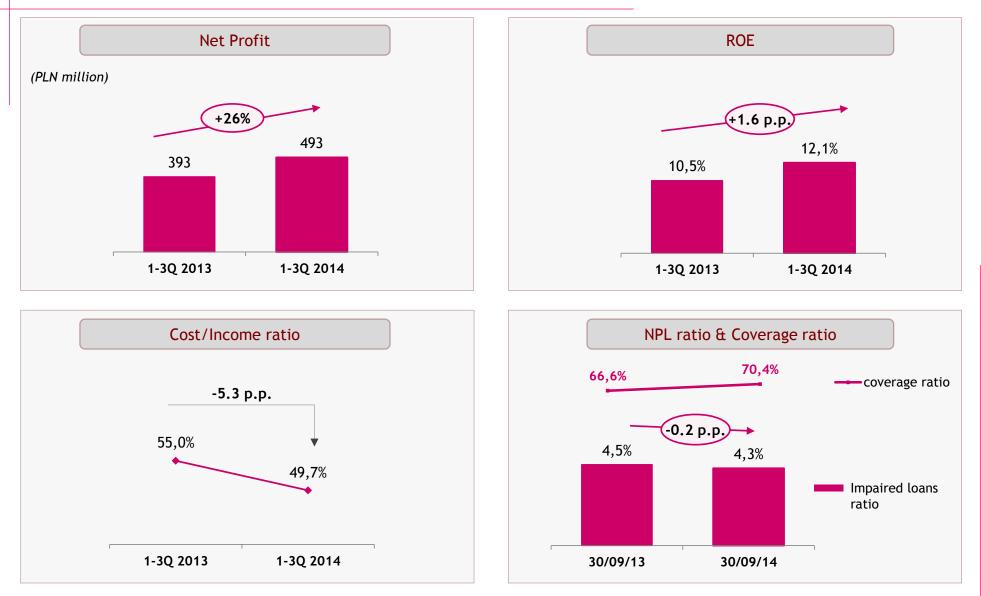


* Deposits include Bank's debt securities sold to individuals and repo transactions with customers.

** Stable sources of funding : deposits plus all debt securities sold to individual and institutional investors (including subordinated debt) and medium-term funding from financial institutions.

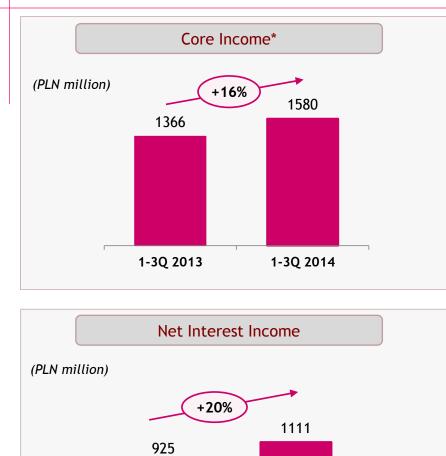
*** Calculated in accordance with CRR/CRD4 rules and with partial IRB approach under regulatory constraint.

Highlights of 1-3Q 2014 results



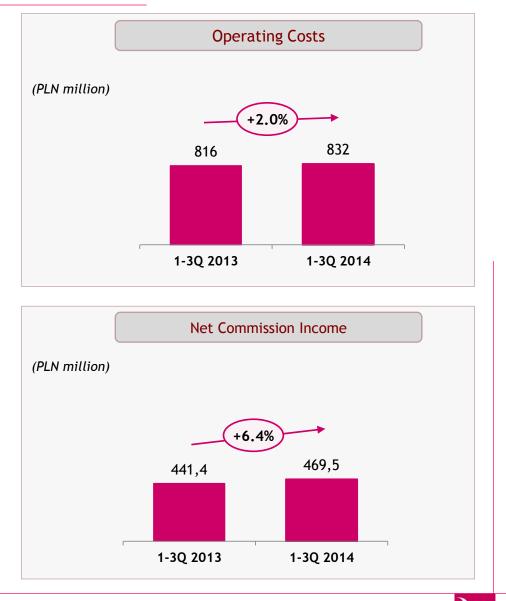
10

Highlights of 1-3Q 2014 results

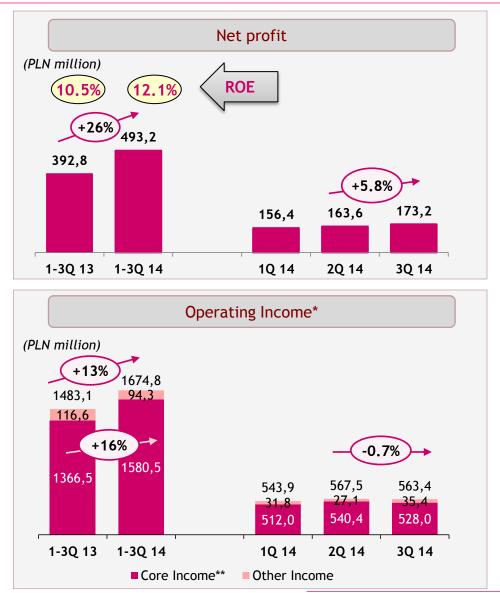


1-3Q 2013

1-3Q 2014



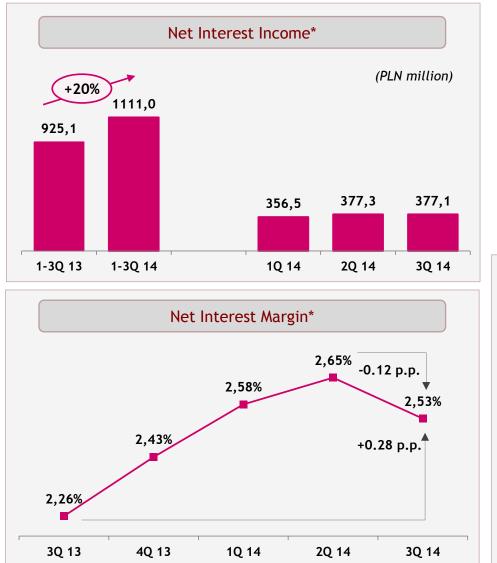
Profitability



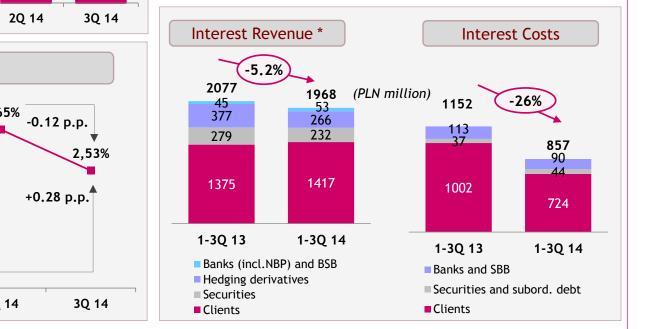
- Net Profit grew by 5.8% q/q and 26% y/y (ytd).
- Main drivers of net profit growth: high dynamics of core income** (+16% y/y) and stable cost base (+2% y/y).
- Improvement of ROE to 12.1% in 1-3Q'14 from 10.5% an year ago.

* Including net other operating income and cost ** Net Interest Income + Net Commissions Income

Net Interest Income

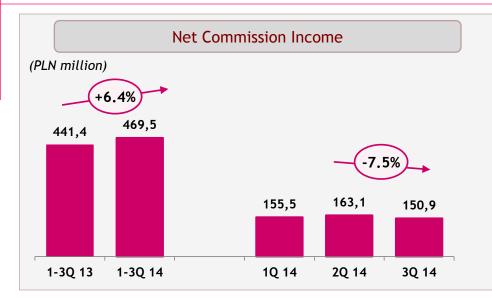


- Net Interest Income* grew strongly in 1-3Q'14 by 20% y/y. The main driver of growth was falling interest cost (by 26% y/y) whereas decrease of interest income was moderate (only 5% y/y).
- After one year of continuous growth, quarterly NII stabilized on the similar level as in 2Q'14.
- Net Interest Margin in 3Q'14 reached 2.53%, up 0.3 p.p. yearly. NIM in 1-3Q'14 reached 2.6%.

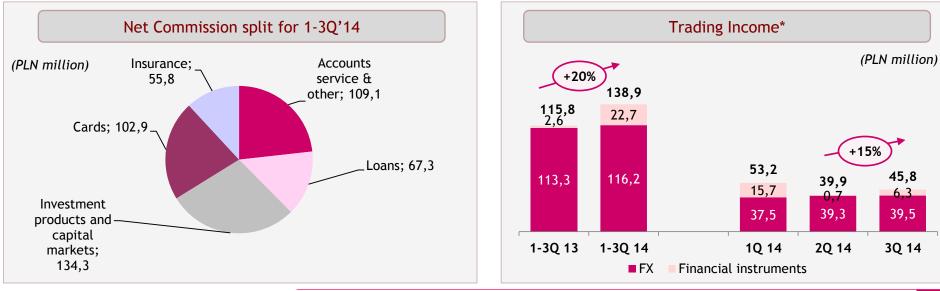


* Pro-forma data. Margin from all derivatives hedging FX denominated loan portfolio is presented in interest revenue (hedging derivatives) and NII, whereas in accounting terms part of this margin (PLN 5.5 million in 1-3Q'14 and PLN 49.6 million in 1-3Q '13) is presented in Result on Financial Operations.

Non-interest Income

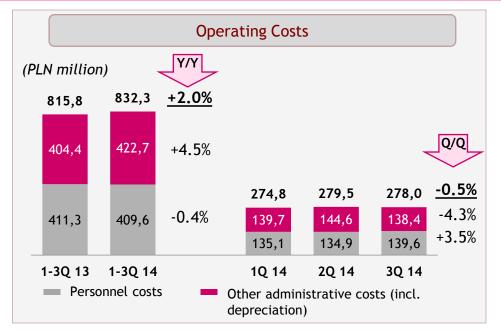


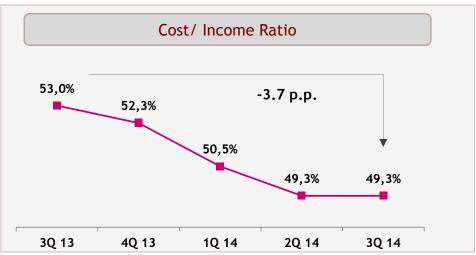
- Net Commissions for 1-3Q'14 grew by 6.4% although quarterly change was negative (-7.5%) due to lower interchange fees implemented in Poland since 1 July. Main yearly growth drivers: loans and investment products (own and third parties).
- Further cut of interchange fees expected in 2015
- Trading income* in 1-3Q'14 grew by 20% y/y driven mainly by higher income from trading financial instruments.



* On pro-forma basis: FX income and result on investment and trading financial instruments

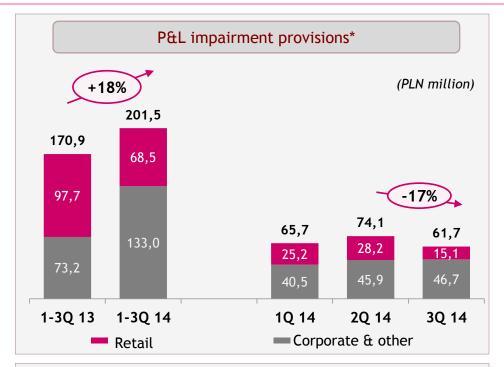
Operating Costs and Efficiency Ratio





- Cost-to-Income ratio improved again to a record low of 49.7% in 1-3Q'14. Its quarterly level of 49.3% in 3Q'14 was maintained after the significant improvement in 2Q'14.
- Total costs decreased quarterly by 0.5% in 3Q'14. Total costs in 1-3Q'14 were only slightly higher compared to corresponding period of 2013 (+2% y/y), but only in administrative costs items.
- The quarterly increase in personnel costs resulted from employing part of formerly outsourced staff. As a result, number of employees grew in 3Q'14 by 251 FTE* to 6134 FTE*.

Cost of Risk



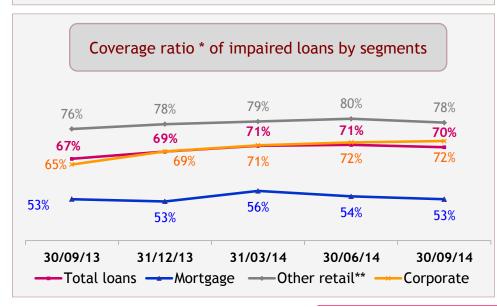
Cost of Risk o	Cost of Risk over average net loans*						
(in bps)							
	1-3Q 2013	1-3Q 2014					
RETAIL	42	31					
CORPORATE	97	149					
TOTAL	55	63					

- Provisions created for credit risk in 1-3Q'14 amounted to PLN 201.5 million and increased by 18% y/y.
- The growth entirely referred to corporate sector, whereas retail provisions decreased by PLN 29 million.
- The cost of risk (total provisions made in the period over average net loans) reached 63 bps in 1-3Q'14.



Asset quality

13,9%	13,4%	12,7%	12,3%	
		12,770	12,5%	11,1
8 <u>,3%</u>	7,9%	7,6%	7,1%	7,3%
4,5%	4,4%	4,3%	4,3%	4,3%

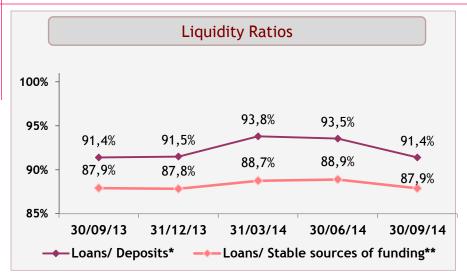


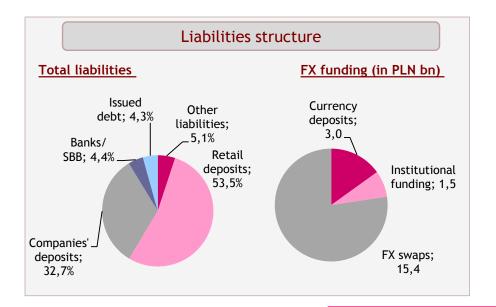
- Impaired loans ratio improved from 4.5% to 4.3% during one year.
- At the end of 2Q'14 the Bank presented the lowest impaired loans ratio among biggest banks in Poland.
- Coverage ratio improved during the year by 3 p.p. from 67% to 70%.
- Share of loans past-due more than 90 days is at 3.0% and their coverage is 101%.

* Coverage of gross impaired loans by total provisions (including IBNR) **According to internal segment division of the Bank



Liquidity



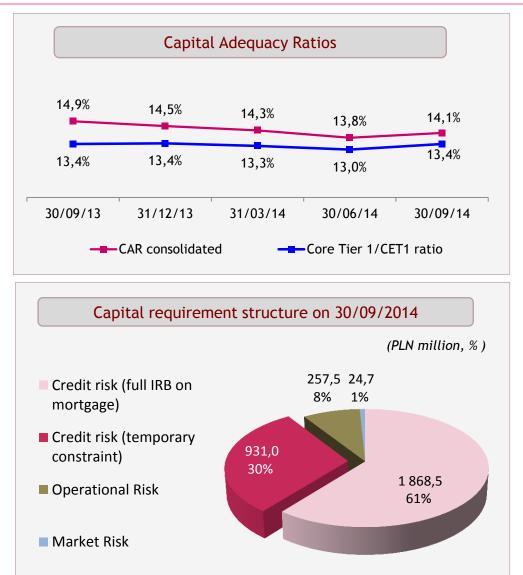


- Loan-to-deposit ratio* improved visibly in Sep.'14 to 91.4%, i.e. by 2.1 p.p. compared to June'14.
- Loans-to-stable sources of funding ratio** is even better: 87.9% at the end of September 2014.
- Structure of funding shows dominant importance of retail customers' deposits (54%). Debt issued makes 4.3% of total liabilities.
- FX funding is based on different sources, with sizeable portfolio of well diversified (by counterparties and maturities) currency swaps.

* Deposits include Bank's debt securities sold to individuals, repo transactions with customers and till 30.09.2013 also leasing securitization bonds.

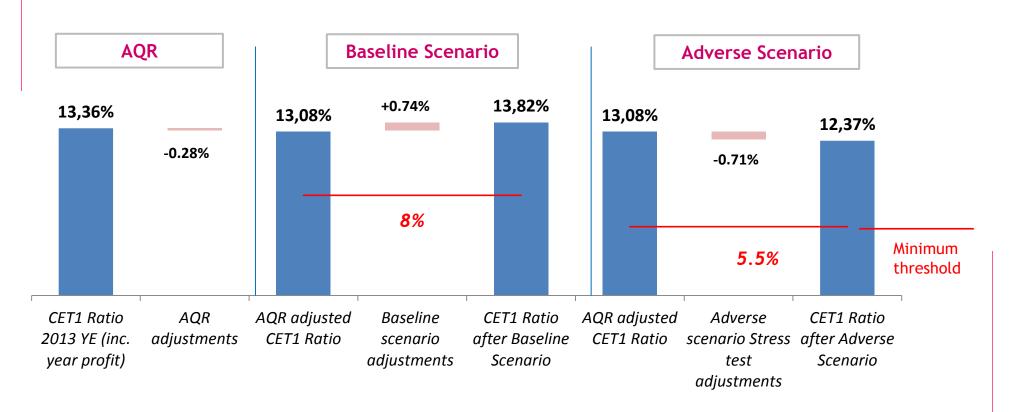
** Deposits plus mid-term debt securities sold to individual and institutional investors (including subordinated debt) and medium-term funding from financial institutions.

Capital adequacy ratios



- Capital adequacy ratios are calculated since June 2014 under new CRR/CRD4* regulations but still with IRB regulatory constraint.
- CAR grew by 0.3 p.p. and Common Equity Tier 1 (CET1) ratio grew by 0.4 p.p. quarterly, mainly due to recognition of part of 1H'14 results in the equity.

AQR/Stress test* impact on capital adequacy



- Group's CET1 showed very minor adjustment (0,28%) after AQR conducted on 2013 data.
- Bank passed stress test with big cushion to minimum CET1 levels: 13.8% versus 8% under baseline scenario and 12.4% versus 5.5% under adverse scenario.

^{*} Asset Quality Review and Stress tests results announced by Polish Financial Supervision (KNF) on 26.10.2014.

Agenda

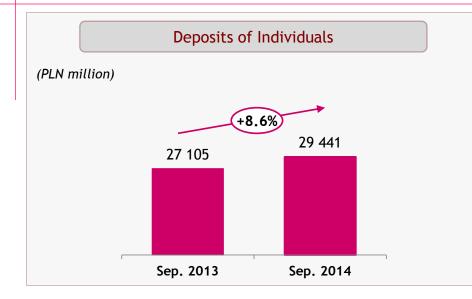
Macroeconomic overview

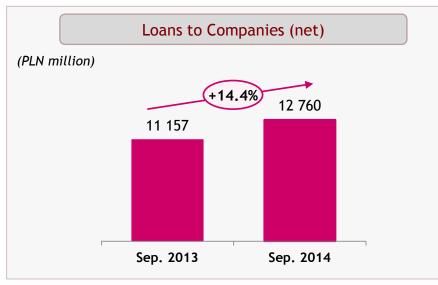
Financial performance

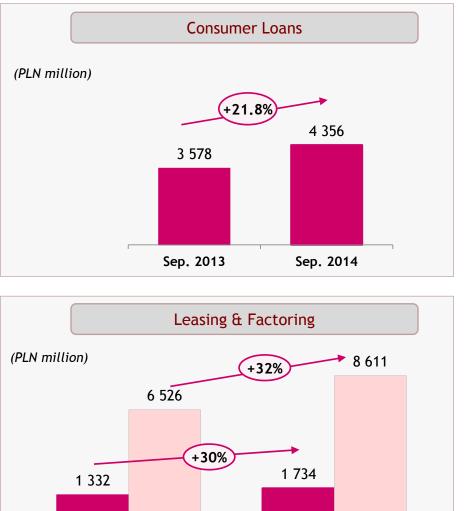
Business development

Appendixes

Highlights of 1-3Q 2014 business results





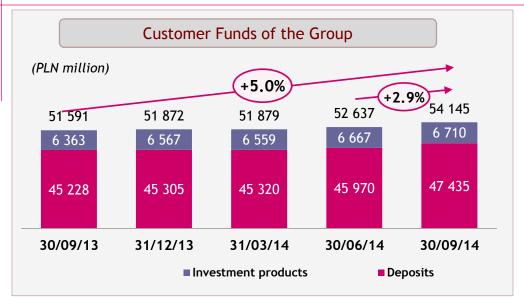


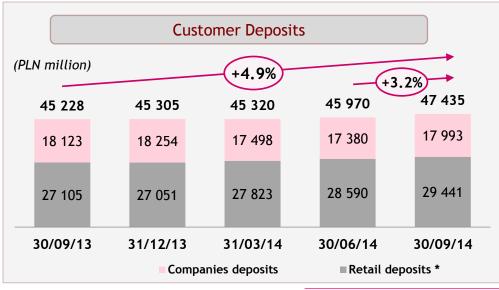
Main business highlights in 1-3Q 2014



- Cash loans record quarterly sale of PLN 578 million, portfolio up 23% y/y
- Over 100,000 new current accounts 360° since launching in May
- Continuation of strong retail deposits growth: +3% q/q and +8.6% y/y
- Loans to companies keep strong 14% yearly growth, more than doubled market growth (loans increased by PLN 1.6 billion since December '13)
- Record factoring turnover crossing PLN 3 billion in 3Q'14, year-to-date turnover grew by 32% y/y
- Increased investment financing reflected in growing leasing sales: +30% y/y on year-to-date basis; leasing portfolio crossed PLN 4 billion

Customer funds







- Customer funds of the Group grew by 5% yearly and by 2.9% quarterly.
- Total deposits grew by 4.9% y/y, along with an yearly improvement of deposit interest margin.
- Retail deposits grew by 8.6% yearly (i.e. by PLN 2.3 bn).
- Deposits from companies decreased slightly by 0.7% yearly.

* Include balance of saving-insurance product presented as corporate deposit in the financial statements

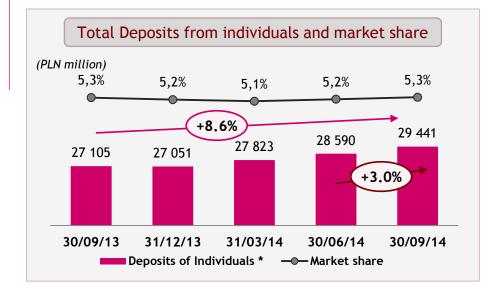
Loan portfolio

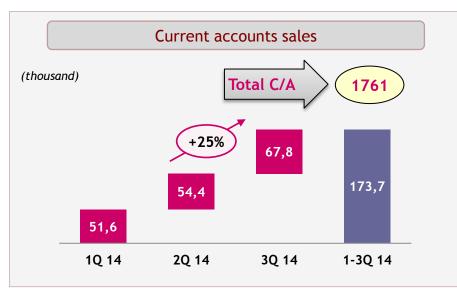


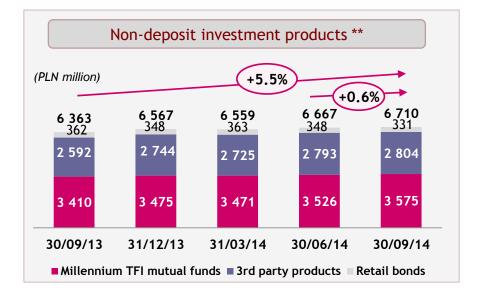


- Total loans reached PLN 43.8 billion and increased by 4.6% yearly and 1.1% quarterly.
- Non-mortgage consumer loans grew yearly by around 22% whereas mortgage loans portfolio decreased slightly by less than 2%.
- Net loans to companies (including leasing) amounted to PLN 12.8 billion, which means a very solid yearly growth of over 14%.
- Share of companies and consumer loans in total loans continued to increase and reached already 40.4%.

Retail business results - deposits








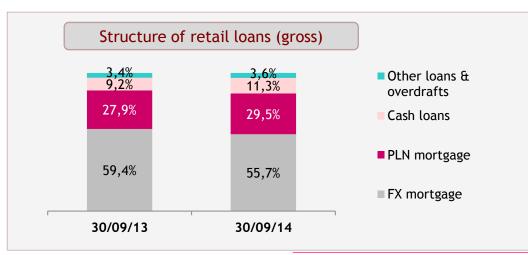
- Retail deposits showed solid growth of 8.6% y/y and 3.0% q/q.
- Non-deposits investment products sold to Group's retail customers grew by 5.5% yearly reaching in Sep. 2014 the level of PLN 6.7 billion.
- Acceleration of current accounts acquisition after launch of 360° current account: 100,000 accounts sold since May. Total number of C/A of individuals grew to 1761 thousand.

* Include balance of saving-insurance product presented as corporate deposit in the financial statements

** Include own and third party mutual funds, insurance (SPE, SPUL) saving products and structured bonds/BPWs sold to retail customers

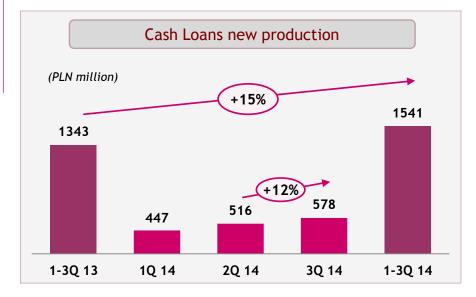
Retail business results - loan portfolio

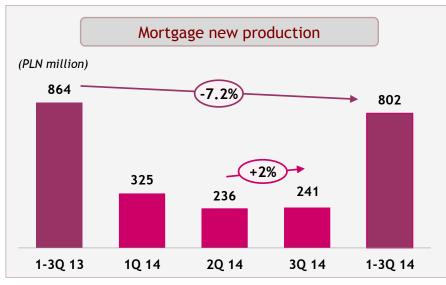





- Loans to individuals (gross) grew slightly (+0.9% y/y and 0.7% q/q) as a combination of fast growing consumer loans and falling FX mortgage loans.
- Cash loans grew by 23.2% yearly and other consumer loans by 5.6% y/y.
- Mortgage loans in PLN grew by 6.6% yearly, while FX part fell by 5.4% y/y.

Retail business results - cash and mortgage loans






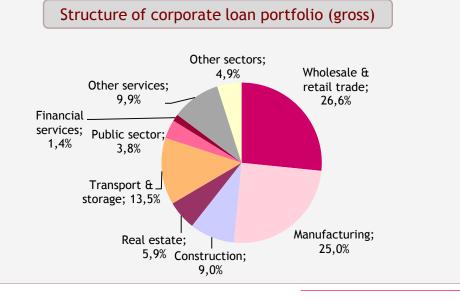


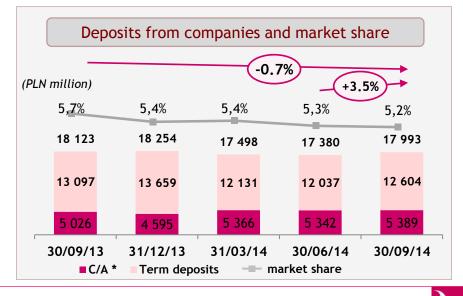
- PLN 578 million record sales of cash loans in 3Q'14; up by 12% quarterly and 15% yearly.
- Cash loan portfolio grew by 23% y/y (i.e. by PLN 671 million) and 6% q/q.
- Vast majority of cash loans are sold to existing customers.
- The value of mortgage loans sold in 3Q'14 was similar to the level of 2Q'14.

Companies business results -loans and deposits



- Loans to companies (gross) grew visibly by 14.3% yearly and by 1.9% quarterly.
- Strong growth of leasing and factoring portfolios: +19% y/y and +17% y/y respectively.
- Total companies deposits slightly decreased by 0.7% y/y but increased quarterly by 3.5%. The positive factor here is the growth of current accounts balances by 7.2% y/y driven by growth of number of transactions.





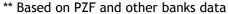
* including overnight deposits

Companies business results - leasing and factoring



- Excellent leasing sales in 1-3Q'14 of PLN 1,7 billion new disbursed financing, which was 30% higher compared to 1-3Q'13.
- High and stable market share* in leasing new sales of movable assets: 7.7% in 1-3Q'14.
- Factoring quarterly turnover crossed PLN 3 billion and in 1-3Q'14 reached PLN 8.6 billion, which is 32% better than in 1-3Q'13. It translated into high market share** of 9.3% in 1-3Q'14.

* Bank's estimations based on ZPL data (commitments); market share in movables





Agenda

Macroeconomic overview

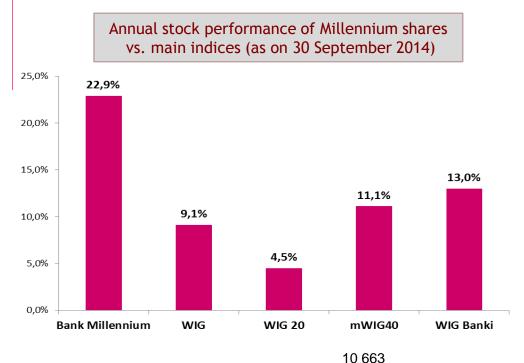
Financial performance

Business development

Appendixes



Bank Millennium share performance



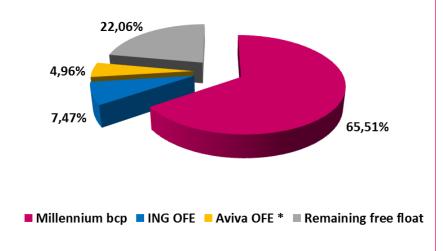


GENERAL INFORMATION ON BANK MILLENNIUM SHARES

- Listed: Warsaw Stock Exchange since August 1992
- No of listed shares: 1 213 007 541
- Indices: WIG, mWIG40, WIG Banks, RESPECT Index, MSCI PL index
- Tickers: ISIN: PLBIG0000016, Bloomberg: MIL PW, Reuters: MILP.WA

Share price and turnover	30.09.14	30.09.13	Change y/y
BM share price (in PLN)	8.8	7.2	22.9%
Daily trading (PLN m, avg. ytd)	6.5	4.1	56.4%

SHAREHOLDERS STUCTURE (as at 30.09.2014)



(*) Aviva OFE pension fund informed that on 4 of June 2014 reduced its stake in the total number of votes from 5.00% to 4.96%.

Recent major awards and achievements

<text></text>	 Bank Millennium came 1st in the "Internet Banking" category in Newsweek's latest "Friendly Bank" ranking. The Bank moved up from the 2nd place last year thanks to "significantly shortening the time for all basic transactions and services as well as strongly simplifying procedures of opening an account online" as well as maintaining high quality of services. Bank Millennium also took the high 2nd place in the "Traditional Banking" category and was classified 2nd in "Mortgage Banking". The 13th annual Newsweek Ranking was based on a service quality audit carried out by means of the "mystery shopping" method and an assessment of the attractiveness of offers of largest banks in Poland
Bank Millennium among winners on Global Finance ranking lists	 Bank Millennium is yet again in the prestigious group of banks recognized by the <i>Global Finance</i> independent financial magazine. Bank Millennium topped the list in "Best Trade Finance Services" in the overall category of best internet banks for corporate customers. Moreover the Bank was also number one in Best Online Deposit, Credit and Investment Product Offerings for retail customers in Central-Eastern Europe.
Bank Millennium Special recognition for corporate charge cards	 Bank Millennium's Visa Executive Silver/Gold and Millennium MasterCard Corporate charge cards have been recognised by Gazeta Finansowa on its list of best banking products for SMEs. The Gazeta Finansowa list emphasises that charge cards are the perfect instrument for making and managing business expenses. They provide free access to funds both in Poland as well as abroad. They come with a spending limit defined by the bank. Payments with such a card are made with use of funds provided by the bank, which improves the business's financial liquidity
Bank Millennium The best macroeconomic forecasts	• Economists from Bank Millennium Macroeconomic Analyses Bureau came first in the ranking of <i>Parkiet daily</i> for the most correct macroeconomic and market forecasts in 2Q 2014. They have thus maintained the first spot taken in 1Q 2014. The ranking was prepared on the basis monthly forecasts for the most important data from the economy, among others inflation, industrial production, retail sale and the unemployment rate. The <i>Parkiet</i> ranking covers data received from 24 financial institutions.

Main recent product marketing campaigns



Account 360° concept was based on market analysis and Polish people preferences study concerning current accounts and soon enough it was appreciated by customers. Over 100 000 accounts was opened since May 2014.

Recently Bank has launched a new campaign based around the theme "traditional banking in a modern manner" starring internet personality Radek Kotarski, presenter of the popular "Polimats" web series.

4% deposit for Account 360° clients *



Holders of Account 360° can take advantage of higher promotional interest rate on Savings Account - 4% per annum, effective for 3 months from the date of the first payment.

Promotional interest rate applies to new money to PLN 50,000 paid during the promotion, which runs until August 16th.

Holders of Account 360° can also benefit form higher interest rate on Mobile Deposit - as much as 4.50% per annum.

Mobile Deposit is a 3 months term deposit, available only in Bank Millennium Mobile Application.

Keeping competitive advantage in digital innovations



Mobile Retail and Corporate



- Sales of cash loans over online channels increased up to 20% of total bank sales (volume monthly).
- First Bank in Poland to create a working prototype of a banking application for Google Glass and Android smartwatches
- New retail functionalities: transfer to email/phone number, widgets with balance before login, push notifications
- 250k total downloads of the applications for Android, iOS and Windows Phone 8
- Growth of the number of retail mobile banking users by 90% and increase of the number of transactions made in the mobile channel by 218% year-to-year
- Growth of the number of corporate mobile banking users by 235% and increase of the number of transactions made in the mobile channel by 208% year-to-year.
- Integration with online Trade Finance and Millennium Forex Trader modules in Millenet for Companies
- New functions in corporate mobile banking applications: multiple Millecodes support, Instant and SORBNET transfers, future date transfers, enhanced accounts history and logout button.

Quality program

0	Starting from 2010 Bank Millennium consequently realizes Quality programme effecting every unit of the Bank (front lines and HQ units).								
		Voice of Customer is the key of our Quality program: combination of new and traditional survey methods gives us complete information and allows customers understanding.							
	Quality program concentrates on employees knowledge and skills, process gaps elimination, quality monitoring, servicing model improvement and designing.								
		###	\$	8					
90% of our (are satisfied	-	We know how to switch minds of our Clients from skepticism to enthusiasm.	Quality actions support fulfilling business plans.	Our work was rewarded					

N

Synthetic P&L account (pro-forma)

(PLN million)	1-3Q 2013 pro-forma	1-3Q 2014 pro-forma	3Q 2013 pro-forma	2Q 2014 pro-forma	3Q 2014 pro-forma
Net interest income*	925,1	1 111,0	323,1	377,3	377,1
Net commission income	441,4	469,5	141,9	163,1	150,9
Other non-interest income **	116,6	94,3	30,2	27,1	35,4
Operating Income	1 483,1	1 674,8	495,2	567,5	563,4
General and administrative costs	-774,0	-792,5	-249,8	-266,4	-264,9
Depreciation	-41,8	-39,8	-12,9	-13,1	-13,1
Total operating costs	-815,8	-832,3	-262,7	-279,5	-278,0
Net provisions	-170,9	-201,5	-56,6	-74,1	-61,7
Operating profit	496,4	641,0	175,9	213,9	223,7
Pre-tax profit	494,7	641,0	175,9	213,9	223,7
Income tax	-101,9	-147,7	-37,4	-50,3	-50,5
Net profit	392,8	493,2	138,5	163,6	173,2

(*) Pro-forma data. Margin from all derivatives, including those hedging FX denominated loan portfolio, is presented in Net Interest Income, whereas in accounting terms part of this margin (PLN 49.6 million in 1-3Q 2013 and PLN 5.5 million in 1-3Q 2014) is presented in Result on Financial Operations.

(**) includes FX results, results on financial operations (pro-forma) and net other operating income and costs

(PLN million)	1-3Q 2013	1-3Q 2014	3Q 2013	2Q 2014	3Q 2014
Net interest income (reported under IAS)	875,4	1 105,4	311,8	375,8	374,3

Business segments results

(PLN million)	Retail segment			Comp	Companies segment		Treasury, ALM and other		
	1-3Q 2013	1-3Q 2014	change	1-3Q 2013	1-3Q 2014	change	1-3Q 2013	1-3Q 2014	change
Net interest income	684,7	869,0	26,9%	238,8	242,8	1,7%	-48,1	-6,3	-
Net commission income	345,0	365,5	6,0%	95,7	100,0	4,5%	0,7	4,0	430,3%
Other income *	71,4	67,1	-6,1%	27,6	36,0	30,2%	67,2	-3,2	-
Total operating income	1101,1	1301,6	18,2%	362,1	378,7	4,6%	19,9	-5,5	-
Total operating expense **	-619,5	-628,0	1,4%	-145,9	-157,6	8,0%	-50,4	-46,7	-7,3%
Cost/Income	56,3%	48,3%	-8,0 p.p.	40,3%	41,6%	1,3 p.p.	-	-	-
Pre-provisions income	481,6	673,5	39,9%	216,2	221,2	2,3%	-30,4	-52,2	-
Net provisions	-97,7	-68,5	- 29,9 %	-72,6	-132,7	82,8%	-0,5	-0,3	-41,9%
Pre-tax income	383,8	605,1	57,6%	143,6	88,5	-38,4%	-32,7	-52,6	-

(*) including FX income

(**) without impairment charges

Balance Sheet

ASSETS	(PLN million)	30/09/2013	30/06/2014	30/09/2014
Cash and balances with the Central E	Bank	3 494	2 607	1 705
Loans and advances to banks		1 934	2 137	1 711
Loans and advances to customers		41 921	43 374	43 847
Amounts due from reverse repo trans	actions	514	319	382
Financial assets at fair value through	P&L and hedging	1 032	1 152	1 446
derivatives		9.210	9 761	10 776
Investments		8 319	8 761	10 776
Tangible and intangible fixed assets		204	198	192
Other assets		683	682	600
TOTAL ASSETS		58 102	59 231	60 658

LIABILITIES AND EQUITY	(PLN million)	30/09/2013	30/06/2014	30/09/2014
Deposits and loans from banks		2 529	2 169	2 087
Deposits from customers		45 228	45 970	47 435
Liabilities from repo transactions		749	679	314
Financial liabilities at fair value		1 999	1 577	1 778
through P&L and hedging derivatives				
Liabilities from securities issued & sec	urtisation	758	1 623	1 749
Provisions		55	94	97
Subordinated liabilities		637	625	631
Other liabilities		949	1 060	912
TOTAL LIABILITIES		52 904	53 796	55 002
TOTAL EQUITY		5 197	5 435	5 656
TOTAL LIABILITIES AND EQUITY		58 102	59 231	60 658

Contact



Website: www.bankmillennium.pl

Contact to Investor Relations Department:

Artur Kulesza - Head of Investor Relations

Tel: +48 22 598 1115

e-mail: artur.kulesza@bankmillennium.pl

Marek Miśków - analyst

Tel: +48 22 598 1116

e-mail: marek.miskow@bankmillennium.pl

Katarzyna Stawinoga

Tel: +48 22 598 1110

e-mail: katarzyna.stawinoga@bankmillennium.pl